Copen Access Full Text Article

Optimizing Electro-Fenton process for removal of atrazine from aqueous solutions using Taguchi method

Huynh Ngoc Loan¹, Duong Dinh Hoan², Bui Manh Ha^{3,*}



Use your smartphone to scan this OR code and download this article

¹Institute for Environment and Resources, Vietnam National University of Ho Chi Minh City, Thu Duc City, Ho Chi Minh City 700000, Vietnam

²Faculty of Environment and Natural Resources, Ho Chi Minh City University of Technology (HCMUT), 268 Ly Thuong Kiet street, District 10, Ho Chi Minh City 700000, Vietnam

³Department of Environmental Science, Saigon University, 273 An Duong Vuong Street, District 5, Ho Chi Minh City 700000, Vietnam

Correspondence

Bui Manh Ha, Department of Environmental Science, Saigon University, 273 An Duong Vuong Street, District 5, Ho Chi Minh City 700000, Vietnam

Email: manhhakg@yahoo.com.vn

- History
- Received: 02-7-2021
- Accepted: 10-8-2021
- Published: 18-8-2021

DOI: 10.32508/stdjsee.v5i2.565

Check for updates

Copyright

© VNU-HCM Press. This is an openaccess article distributed under the terms of the Creative Commons Attribution 4.0 International license.



ABSTRACT

The purpose of this study is centered on the removal of atrazine, one of the popular organochlorines in Vietnam, from an aqueous solution, using an electro Fenton process with iron and carbon plated steel electrodes at a batch electro reactor. This study had applied the Taguchi method, one of the most uncomplicated cases of design of experiments involving the minimum number of experiments to be performed within the permissible limit of factors and levels through the Signal to Noise ratio. This study design was conducted with five independent factors: initial pH, current density, Fe²⁺ concentration, sodium sulfate and reaction time, at a fixed atrazine concentration of 10 mg/L to find the best condition to eliminate atrazine from the solution. The Signal to Noise ratio results illustrates that the initial pH is the most important factor, followed by the reaction time and Fe²⁺ concentration, while sodium sulfate and current density seem neglectable to the removal of atrazine using electro Fenton process. The optimal Taguchi condition shows that the electro Fenton process reached the best efficiency, approximately 76% atrazine eliminated after 180 min of reaction time at initial pH 3.5, sodium sulfate of 990 mg/L, Fe²⁺ concentration of 2 mM and current density of 2.22 mA/cm². Three confirm experiments at optimal test conditions also indicated good agreement with predicted results with small error variation (1.21 - 3.54%). Thus, the relationship between the removal efficiency and operating parameters could be understood. These obtained results highlight the potential of using the electro Fenton process to eradicate or reduce pesticide contaminants. Electron beam also could be one of the pre-treatment techniques to eliminate persistent organic pollutants before biological treatment systems.

Key words: Atrazine, herbicide, electro-fenton, Taguchi design

INTRODUCTION

Agrochemicals (pesticides) has become an essential aspect of modern agriculture, helping to increase yields and crop growth while also ensuring agricultural output stability¹. Pests, diseases, and weeds are estimated to account for roughly 25% of global crop output losses that traditional pesticides could control. However, the pesticide contamination of water sources has recently become a serious environmental issue².

Organochlorines are among the most widely used pesticides to control pests and diseases carriers. In particular, atrazine stands out as high production and worldwide distribution³. Atrazine was first registered in the United States in 1959 and was used as herbicides to control broadleaf and grassy weeds pre-and postemergence phases. Therefore, possibly these compounds can be found in the environment. In a previous study, the atrazine concentration detected in the surface water is up to 2.1 μ g/L that is higher than the limited standard of 0.1 μ g/L⁴. Phyu, Warne⁵ found

that atrazine was moderately toxic to tropical freshwater daphnia species (48-h-LC50 24.6 mg/L). Lerro, Beane Freeman⁶ also reported that atrazine could be the main responsible for human disease in Iowa, the USA, which required a lot of time for recovery. Therefore, research on appropriate techniques is necessary to preserve the environment from contaminated water.

To degrade pesticides, diverse techniques, i.e., adsorption⁷, membrane filtration^{8,9}, coagulation¹⁰, biological methods¹¹, and other methods¹², have been successfully used to eliminate pesticide contaminants from wastewater. However, the majority of these techniques are constrained by costs or operational difficulties. As a result, they could not be used for true agrochemical wastewater treatment for real agrochemical wastewater treatment. Recently, the Advanced Oxidation Processes (AOPs) studied focuses on its organic pollutant removal.

AOPs have successfully been applied to remove persistent organic pollutants through reaction with hydroxyl radicals (*OH). Among the AOPs, Fenton

Cite this article : Loan H N, Hoan D D, Ha B M. Optimizing Electro-Fenton process for removal of atrazine from aqueous solutions using Taguchi method. Sci. Tech. Dev. J. - Sci. Earth Environ.; 5(2):369-376.

technology is broadly used in practice because of its cheap and high efficiency with the low toxicity of its reagent (Fe²⁺ ions and hydrogen peroxide-H₂O₂)¹³. In the Fenton process, iron (Fe²⁺) catalyzes H₂O₂ into •OH, a powerful oxidant capable of decomposing organic pollutants¹⁴. The Fenton reagent effectively mineralizes contaminants using cheap materials. Moreover, both Fe²⁺ and Fe³⁺ can act as flocculants that further remove the organic pollutants. Because of its high efficiency and simplicity, the Fenton process is regarded as one of the most appealing AOPs used in wastewater treatment.

However, several challenges remain in conventional Fenton-based technologies, including materials for storing corrosive chemicals, i.e., H_2O_2 , H_2SO_4 , NaOH, etc. and massive production of sludge formation. As a result, many efforts have been made to develop new technologies that address these issues while still exploiting the Fenton process's powerful oxidation efficiency.

The electrochemical Fenton technique developed lately from the Fenton process is highly attracted among wastewater treatment to remove toxic organic pollutants. In the electrochemical Fenton process, pollutants are eliminated with the Fenton reagent and cathode oxidation across the anode surface. Anode oxidation is unsuccessful at mineralizing most organic contaminants due to the persistent production of organic acids. On the other hand, the electrochemical Fenton might accomplish a spectacular degrading effect of organic pollutants by producing \bullet OH, as shown in equation 1¹⁵.

$$Fe^{2+} + H_2O_2 \to Fe^{3+} + \cdot OH + OH^- \tag{1}$$

Compared to the traditional Fenton, the electrochemical Fenton process could *in-situ* H_2O_2 generation that decreased the chemical usage. It has successfully been applied to eliminating organic contamination from wastewaters like dyeing and textile^{16,17}, pharmaceutical¹⁸, coke¹⁹, and pesticides^{20–22}. Even though EF can reduce the organic compounds in aqueous solutions, studies on pesticide contaminants removal are limited.

Aside from deciding on removal strategies, experimental design plays a vital role in reducing both the time and cost associated with wastewater treatment. Taguchi method, a type of experimental design that based on orthogonal arrays and signal to noise ratio (S/N) qualification^{23,24}, has succeeded in improving, optimizing, and interpreting the factor effects in many treatment processes from wastewater of textile¹⁷, pulp and paper mill²⁵, oily²³, etc. However, the research literature of Taguchi design on the elimination of pesticides using EF method is still insufficient.

Thus, this study aims to investigate the atrazine elimination of EF technology from aqueous solutions. This EF process study was investigated using a variety of parameters, including electrolysis time, current density, initial pH, sodium sulfate (Na₂SO₄) and Fe²⁺ concentration.

MATERIALS AND METHODS

Reagents

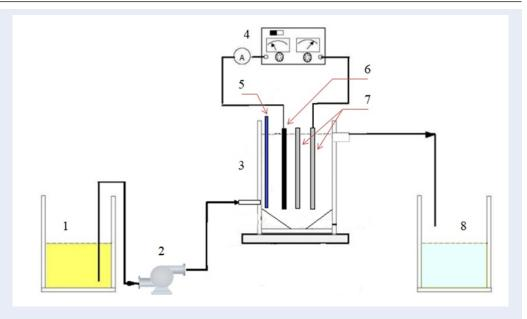
Sigma-Aldrich provided atrazine (2-Chloro-4ethylamino-6-isopropylamino-1,3,5-triazine) with a purity of >98%, which was used without further purification. Biochem in France provided analytical quality ferrous sulfate heptahydrate (FeSO₄.7H₂O) and sodium sulfate (Na₂SO₄). 10 mg/L of atrazine solution was adjusted to the desired value in experiments using H₂SO₄ (0.5N) and NaOH (0.1N). The 100 mg/L of atrazine stock solution for EF process was described in our previous procedure¹² using deionized water and stored at 5°C; atrazine concentrations of 10 mg/L were obtained by diluting this stock.

Experimental setup and analysis

All experiments were conducted in 4 L electro-Fenton batch reactor, as illustrated in Figure 1. The reactor was involved two iron electrodes anode (Fe: 99.25% - CT_2) and carbon plated iron cathode, with 146 × 150 × 4 mm dimensions linked in parallel. At the same time, the DC power supply (QJ3003XE, 30V - 3A) was linked to the outer electrodes.

The L27 Taguchi design was conducted with signalto-noise ratio (S/N) to determine the efficiency of the EF treatment. Five independent parameters, e.g., Fe^{2+} concentration, Na_2SO_4 concentration, pH, current density and reaction time with three levels, were evaluated as in Table 1. S/N ratio plots have been used to explore the effect of variables on the response by describing the relationship between the response and the variables. The EF process was subjected to multiple response adjustments to establish the best parameters for maximum atrazine removal efficiency. Minitab 18 was used as a statistical program to conduct the study.

Before experimenting, compressed air was forced into the cathode at a rate of 2.5 L/min for 15 min and maintained throughout the electrolysis. In each run, atrazine solutions were delivered to the feed tank and



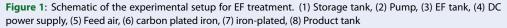


Table 1: Taguchi design for EF treatment

Independent factors	Level 1	Level 2	Level 3
pH	3	3.5	4
Current density (mA/cm ²)	1.11	2.22	3.33
Fe ²⁺ concentration (mM)	0.05	0.2	1
Sodium sulfate (mg/L)	330	660	990
Reaction time (min)	60	120	180

reaction reactor. The feed pump controlled the appropriate flow rate while H₂SO₄ changed the initial pH values.

At various time intervals, samples were obtained from the reactor and instantly examined with a syringe equipped with a 0.2 μ m filter. The atrazine concentration was determined using High-Performance Liquid Chromatography (HPLC) with the following parameters: wavelength 224 nm, C18 column, length and diameter of column 4.6 × 250 mm, and injection volume of 20 μ L. The percentage of atrazine removal was calculated as follows:

Atrazine removal efficiency
=
$$\frac{C_0 - C_t}{C_0} \times 100\%$$
 (2)

Herein, C_0 is the initial atrazine concentration and C_t is the atrazine concentration at t reaction time.

RESULTS AND DISCUSSION

Experimental Design Analysis

According to the Taguchi approach, twenty-seven experiment results with 3 levels and 5 factors are indicated in Table 2. The output signal–noise (S/N) ratio from the Taguchi analysis would be evaluated for each test run to determine the distinguishing characteristics between control and signal factors to optimize the pesticide removal procedure. The higher the S/N ratio, the sufficient information there is compared to noisy erroneous data. The "large, the better" of S/N was also used to evaluate the maximize pesticide removal efficiency of the EF process.

Minitab analysis of the Taguchi design

The effect of the independent factors, i.e., pH, current density, Fe^{2+} concentration, sodium sulfate, reaction time on atrazine removal, had been investigated. Minitab used the signal-to-noise ratios and means in each level to rank process factors for effectors.

Factors							
Run	рН	Current density (mA/cm ²)	Fe ²⁺ concentration (mg/L)	Sodium sulfate (mg/L)	Reaction time (min)	Atrazine r	emoval (%)
						Experime	Predicted
1	3.0	1.11	0.05	330	60	36.67	34.88
2	3.0	1.11	0.05	330	120	40.91	40.19
3	3.0	1.11	0.05	330	180	43.73	46.23
4	3.0	2.22	0.20	660	60	48.57	51.23
5	3.0	2.22	0.20	660	120	55.92	56.54
6	3.0	2.22	0.20	660	180	65.87	62.58
7	3.0	3.33	1.00	990	60	41.91	42.47
8	3.0	3.33	1.00	990	120	50.14	47.80
9	3.0	3.33	1.00	990	180	52.05	53.82
10	3.5	1.11	0.20	990	60	33.35	34.00
11	3.5	1.11	0.20	990	120	38.26	39.32
12	3.5	1.11	0.20	990	180	47.05	45.35
13	3.5	2.22	1.00	330	60	22.62	22.29
14	3.5	2.22	1.00	330	120	25.71	27.61
15	3.5	2.22	1.00	330	180	35.20	33.64
16	3.5	3.33	0.05	660	60	25.39	25.49
17	3.5	3.33	0.05	660	120	32.46	30.81
18	3.5	3.33	0.05	660	180	35.30	36.84
19	4.0	1.11	1.00	660	60	16.29	16.13
20	4.0	1.11	1.00	660	120	21.11	21.45
21	4.0	1.11	1.00	660	180	27.67	27.48
22	4.0	2.22	0.05	990	60	17.96	17.00
23	4.0	2.22	0.05	990	120	21.19	22.31
24	4.0	2.22	0.05	990	180	28.49	28.34
25	4.0	3.33	0.20	330	60	19.77	19.04
26	4.0	3.33	0.20	330	120	24.70	24.36
27	4.0	3.33	0.20	330	180	29.32	30.39

Table 2: Experimental design, the obtained responses

Level	pН	Current density	Fe ²⁺ concentration	Sodium sulfate	Reaction time
1	33.57	30.16	29.59	29.52	28.71
2	30.12	30.22	31.53	30.43	30.24
3	27.04	30.35	29.62	30.78	31.79
Delta	6.53	0.19	1.94	1.26	3.09
Rank	1	5	3	4	2

Table 3: Response table for S/N ratio

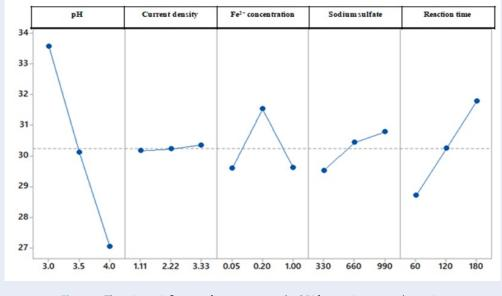


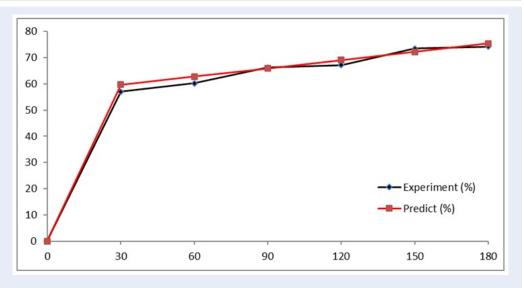
Figure 2: The primary influence of parameters on the S/N for atrazine removal capacity

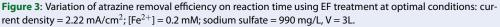
tive atrazine removal (Table 3).

Besides, the S/N ratio figure also shows how important the influence parameters are in determining the response. Figure 2 shows the mean of S/N ratios for each parameter category corresponding to its' level. The response with the highest S/N ratio consistently produces the best results. As a result, pH level 1 (pH 3), current density level 3 (2.22 mA/cm²), Fe^{2+} concentration level 2 (0.2 mM), sodium sulfate level 3 (990 mg/L), and reaction time level 3 (180 min) was the optimal combination of parameters for obtaining the maximum value for S/N for pesticide removal effectiveness during EF process. In a previous study of Zhang, Zhang²⁶ EF process mainly influence by pH and reaction time, who stated that the decomposition of 5000 mg/L of COD from landfill leachate to around 2500 mg/L only within 30 min and obtained 1000 mg/L around 75 min at pH approximately 3.5.

Experiments confirm optimal atrazine treatment efficiency

According to the S/N ratio and predicted regression model, the optimal operation treatment using EF to atrazine removal efficiency could be selected as 1st level of pH value (3), 2nd level of current density (2.22 mA/cm^2) , 2nd level of Fe²⁺ concentration (0.2 mM), 3rd level of sodium sulfate (990 mg/L) and 3rd level of reaction time (180 min). The serial confirmation experiments of the four factors with these values on various reaction times (30 to 180 min) were also conducted. The results of the confirmation experiments in Figure 3 proved to be consistent with predicted optimal results with the highest atrazine removal efficiency around 76.52% and minimal error variation (1.21-3.54%). The obtained results again demonstrated the excellent accuracy of the proposed model or Taguchi approach.





CONCLUSION

In this study, the oxidation of atrazine was investigated by electro-Fenton (EF) under various operating conditions with Taguchi design. An atrazine degradation efficiency of 76.52% was obtained when the current density of 2.22 mA/cm², Fe^{2+} dosage of 0.2 mM, sodium sulfate of 990 mg/L with initial atrazine concentration of 10 mg/L during 180 min reaction. An increase in reaction time and sodium sulfate increase the degradation efficiency, whereas excessive Fe²⁺ concentration and current density can hamper the atrazine elimination. The initial pH is also an essential factor. A pH of 3 was shown to be the ideal pH for the EF process, resulting in a rapid degradation rate. This study found that the EF method can be utilized to pre-treat atrazine-contaminated wastewater before biological treatment.

ACKNOWLEDGMENTS

This research is funded by Vietnam National University HoChiMinh City (VNU-HCM) under grant number C2019-24-01.

ABBREVIATION

AOPs: Advanced Oxidation Processes COD: Chemical Oxygen Demand DC: Direct current EF: Electro-Fenton S/N: Signal/Noise

CONFLICT OF INTEREST

The authors declare that there is no conflict of interest regarding the publication of this article

AUTHORS' CONTRIBUTIONS

Huynh Ngoc Loan, Hoan Dinh Duong and Bui Manh Ha have made substantial contributions to the work reported in the manuscript.

REFERENCES

- Liao J-Y, Fan C, Huang Y-Z, Pei KJ-C. Distribution of residual agricultural pesticides and their impact assessment on the survival of an endangered species. J Hazard Mater. 2020;389:121871;Available from: https://doi.org/10.1016/j.jhazmat.2019.121871.
- Racke KD. What Do We Know about the Fate of Pesticides in Tropical Ecosystems? Environmental Fate and Effects of Pesticides. ACS Symposium Series. 853: American Chemical Society; 2003. p. 96-123;.
- Villanueva CM, Durand G, Coutté M-B, Chevrier C, Cordier S. Atrazine in municipal drinking water and risk of low birth weight, preterm delivery, and smallfor-gestational-age status. Occupational and Environmental Medicine. 2005;62(6):400-5;Available from: https://doi.org/10.1136/oem.2004.016469.
- 4. Van Toan P, Sebesvari Z, Bläsing M, Rosendahl I, Renaud FG. Pesticide management and their residues in sediments and surface and drinking water in the Mekong Delta, Vietnam. Science of the Total Environment. 2013;452:28-39;Available from: https://doi.org/10.1016/j.scitotenv.2013.02.026.
- Phyu YL, Warne MSJ, Lim RP. Toxicity of atrazine and molinate to the cladoceran Daphnia carinata and the effect of river water and bottom sediment on their bioavailability. Archives of environmental contamination and toxicology. 2004;46(3):308-15;Available from: https://doi.org/10. 1007/s00244-003-2313-5.
- Lerro CC, Beane Freeman LE, Portengen L, Kang D, Lee K, Blair A, et al. A longitudinal study of atrazine and 2, 4-D exposure and oxidative stress markers among iowa corn farmers. Environmental and molecular mutagenesis. 2017;58(1):30-8;Available from: https://doi.org/10.1002/em.22069.

- Saha A, Tp AS, Gajbhiye VT, Gupta S, Kumar R. Removal of mixed pesticides from aqueous solutions using organoclays: evaluation of equilibrium and kinetic model. Bull Environ Contam Toxicol. 2013;91(1):111-6;Available from: https://doi.org/ 10.1007/s00128-013-1012-9.
- Geed SR, Shrirame BS, Singh RS, Rai BN. Assessment of pesticides removal using two-stage Integrated Aerobic Treatment Plant (IATP) by Bacillus sp. isolated from agricultural field. Bioresource technology. 2017;242:45-54;Available from: https://doi.org/10.1016/j.biortech.2017.03.080.
- Karimi H, Rahimpour A, Shirzad Kebria MR. Pesticides removal from water using modified piperazine-based nanofiltration (NF) membranes. Desalination and Water Treatment. 2016;57(52):24844-54;Available from: https://doi.org/10.1080/ 19443994.2016.1156580.
- Teh CY, Budiman PM, Shak KPY, Wu TY. Recent advancement of coagulation-flocculation and tts application in wastewater treatment. Ind Eng Chem Res. 2016;55(16):4363-89;Available from: https://doi.org/10.1021/acs.iecr.5b04703.
- Saleh IA, Zouari N, Al-Ghouti MA. Removal of pesticides from water and wastewater: Chemical, physical and biological treatment approaches. Environmental Technology & Innovation. 2020:101026;.
- Ha BM. Oxidation of diazinon by homogeneous fenton process. Ho Chi Minh City University of Education Journal of Science. 2019;16(3):5;.
- 13. Blus K, Czechowski J, Koziróg A. New eco-friendly method for paper dyeing. 2014;.
- Weast RC. Diffusion coefficients of strong electrolytes. CRC Handbook of Chemistry and Physics, 58th ed, CRC Press, Cleveland, OH. 1977;1978;.
- Zhang J, Shao M-h, Dong H. Degradation of Oil Pollution in Seawater by Bipolar Electro-Fenton Process. Polish Journal of Environmental Studies. 2014;23(3);.
- Teymori M, Khorsandi H, Aghapour AA, Jafari SJ, Maleki R. Electro-Fenton method for the removal of Malachite Green: effect of operational parameters. Applied Water Science. 2020;10(1):1-14;.
- Gökkuş Ö, Yıldız N, Koparal AS, Yıldız Y. Evaluation of the effect of oxygen on electro-Fenton treatment performance for real textile wastewater using the Taguchi approach. Int J Environ Sci Technol. 2018;15(2):449-60;Available from: https://doi.org/ 10.1007/s13762-017-1404-1.
- 18. Ganzenko O, Trellu C, Oturan N, Huguenot D, Péchaud

Y, van Hullebusch ED, et al. Electro-Fenton treatment of a complex pharmaceutical mixture: Mineralization efficiency and biodegradability enhancement. Chemosphere. 2020;253:126659;Available from: https://doi.org/10.1016/j.chemosphere.2020.126659.

- Zhou X, Hou Z, Lv L, Song J, Yin Z. Electro-Fenton with peroxi-coagulation as a feasible pre-treatment for highstrength refractory coke plant wastewater: Parameters optimization, removal behavior and kinetics analysis. Chemosphere. 2020;238:124649;Available from: https://doi.org/10. 1016/j.chemosphere.2019.124649.
- Dominguez CM, Oturan N, Romero A, Santos A, Oturan MA. Optimization of electro-Fenton process for effective degradation of organochlorine pesticide lindane. Catalysis Today. 2018;313:196-202;Available from: https://doi.org/10.1016/j. cattod.2017.10.028.
- Hoang NT, Holze R. Degradation of pesticide Cartap in Padan 95SP by combined advanced oxidation and electro-Fenton process. Journal of Solid State Electrochemistry. 2021;25(1):73-84;Available from: https://doi.org/10.1007/s10008-020-04581-7.
- Da Pozzo A, Merli C, Sirés I, Garrido JA, Rodríguez RM, Brillas E. Removal of the herbicide amitrole from water by anodic oxidation and electro-Fenton. Environmental Chemistry Letters. 2005;3(1):7-11;Available from: https://doi.org/10.1007/ s10311-005-0104-0.
- ÖZyonar F. Treatment of Oily Wastewater by Electrocoagulation Process and Optimization of the Experimental Conditions Using Taguchi Method. Cumhuriyet Science Journal. 2018;39(4):1127-35;Available from: https://doi.org/10.17776/csj.395844.
- Rasoulifard MH, Akrami M, Eskandarian MR. Degradation of organophosphorus pesticide diazinon using activated persulfate: Optimization of operational parameters and comparative study by Taguchi's method. Journal of the Taiwan Institute of Chemical Engineers. 2015;57:77-90;Available from: https://doi.org/10.1016/j.jtice.2015.05.014.
- Gholami M, Souraki BA, Pendashteh A, Mozhdehi SP, Marzouni MB. Treatment of pulp and paper wastewater by lab-scale coagulation/SR-AOPs/ultrafiltration process: optimization by Taguchi. Desalin Water Treat. 2017;95:96-108;Available from: https://doi.org/10.5004/dwt.2017.21530.
- Zhang H, Zhang D, Zhou J. Removal of COD from landfill leachate by electro-Fenton method. J Hazard Mater. 2006;135(1-3):106-11;.

Open Access Full Text Article

Tối ưu hóa xử lý atrazine trong nước bằng phương pháp Fenton điện hóa sử dụng thiết kế Taguchi

Huỳnh Ngọc Loan¹, Dương Đình Hoan², Bùi Mạnh Hà^{3,*}



Use your smartphone to scan this QR code and download this article

¹Viện Môi Trường và Tài Nguyên, Đại học Quốc Gia Tp. HCM, Thành Phố Thủ Đức, Việt Nam

²Khoa Môi Trường và Tài Nguyên, Đại học Bách Khoa, Đại học Quốc Gia Tp. HCM, Thành Phố Hồ Chí Minh, Việt Nam

³Khoa Khoa học Môi Trường, Trường Đại học Sài Gòn, Thành Phố Hồ Chí Minh, Việt Nam

Liên hệ

Bùi Mạnh Hà, Khoa Khoa học Môi Trường, Trường Đại học Sài Gòn, Thành Phố Hồ Chí Minh, Việt Nam

Email: manhhakg@yahoo.com.vn

Lịch sử

- Ngày nhận: 02-7-2021
- Ngày chấp nhận: 10-8-2021

• Ngày đăng: 18-8-2021

DOI: 10.32508/stdjsee.v5i2.565



Bản quyền

© ĐHQG Tp.HCM. Đây là bài báo công bố mở được phát hành theo các điều khoản của the Creative Commons Attribution 4.0 International license.



TÓM TẮT

Atrazine là một trong những loại thuốc bảo vệ thực vật clo hữu cơ được sử dụng phổ biến tại Việt Nam, chất hữu cơ này thường rất bền và gây nhiều vấn đề nguy hại trong môi trường. Nghiên cứu này sử dụng phương pháp Fenton điện hóa với hai loại điện cực sắt và thép phủ carbon để loại trừ atrazine trong dung dịch. Nghiên cứu áp dụng phương pháp Taguchi, một phương pháp thiết kế thí nghiệm đơn giản, cần thực hiện ít thí nghiệm nhưng có thể xác định được các tương tác, mức độ ảnh hưởng của các yếu tố cũng như dự đoán được điểm tối ưu trong thí nghiệm. Trong thí nghiệm Taguchi này 5 yếu tố ảnh hưởng chính: mật độ dòng, lượng Fe²⁺ cũng như Na₂SO₄ thêm vào, pH ban đầu và thời gian phản ứng tại hàm lượng atrazine 10 mg/l được đưa vào mô hình thí nghiệm. Kết quả cho thấy pH, thời gian phản ứng và hàm lượng sắt là các yếu tố ảnh hưởng lớn đến hiệu quả loại trừ atrazine, trong khi hàm lượng muối Na₂SO₄ và mật độ dòng ít ảnh hưởng đến hiệu quả loại trừ atrazine, trong khi hàm lượng muối Na₂SO₄ và mật độ dòng ft ảnh hưởng 180 phút. Kết quả này cho thấy tiềm năng của việc loại trừ atrazine tốt nhất đạt đến 76% tại mật độ dòng 2,22 mA/cm², pH 3,5, hàm lượng Na₂SO₄ thêm vào là 990 mg/l, hàm lượng Fe²⁺ 2 mM trong 180 phút. Kết quả này cho thấy tiềm năng của việc loại trừ các hợp chất ô nhiễm hữu cơ bền như thuốc bảo vệ thực vật bằng Fenton điện hóa, nó có thể là một giải pháp tiền xử lý trước quá trình xử lý sinh học.

Từ khoá: Atrazine, thuốc trừ cỏ, Fenton điện hóa, thiết kế Taguchi